

Food Safety Certification for Speciality Crops (FSCSC) APPLICATION INSTRUCTIONS

FOR LEVEL 2 EAUTHENICATED USERS
June 27, 2022
V 1.0

Contents

1	Crea	ting A New FSCSC Application from Home	. 3
	1.1 1.2	Basic Information	
2	Ente	ring and Submitting FSCSC Information	. 5
	2.1 2.2 2.3	Overview Part A & Part B Screen Summary Screen	. 5
3	Sma	ll and Very Small Business Questions	. 7
	3.1 3.2 3.3	Overview Small Business Very Small Business	. 7
4	Enro	olling FSCSC Application	. 7
	4.1 4.2	OverviewRecording Electronic Signature	
5	Editi	ing a FSCSC Application	. 8
	5.1	Overview	. 8
6	Prin	ting a FSCSC Application	. 8
	6.1	Overview	. 8
7	Noti	fications	. 8
	7.1	County Office Notifications.	. 8

1 Creating A New FSCSC Application from Home

1.1 Basic Information

The FSCSC application was developed to be accessed by customers with Level 2 eAuthentication access. The FSCSC application allows applicants to:

- create/ submit a new FSCSC application
- view/modify an existing FSCSC application
- print an FSCSC application.

County offices will receive notification when FSCSC applications have been submitted or modified.

1.2 Create FSCSC Application

The FSCSC Application can be accessed by navigating to the following link;

https://apps.fsa.usda.gov/FSCSC/index.jsp

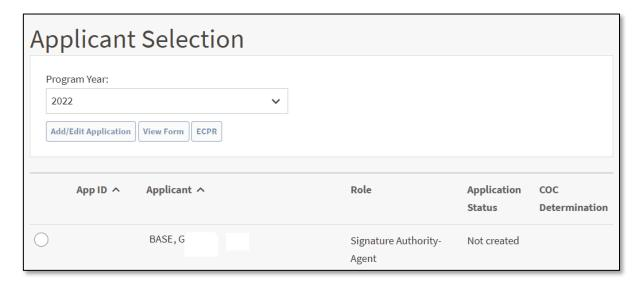
CLICK "Login". The "My Application Screen" is displayed.



• Enter EAuth User ID and Password and click "Log In with Password".



The Applicant Selection Screen is displayed, which includes the user themselves and any other applicant for which the user has representative capacity.



- SELECT the ratio button next to the applicable applicant
- CLICK "Add/Edit Application". The FSCSC Application will display for the selected applicant.

2 Entering and Submitting FSCSC Information

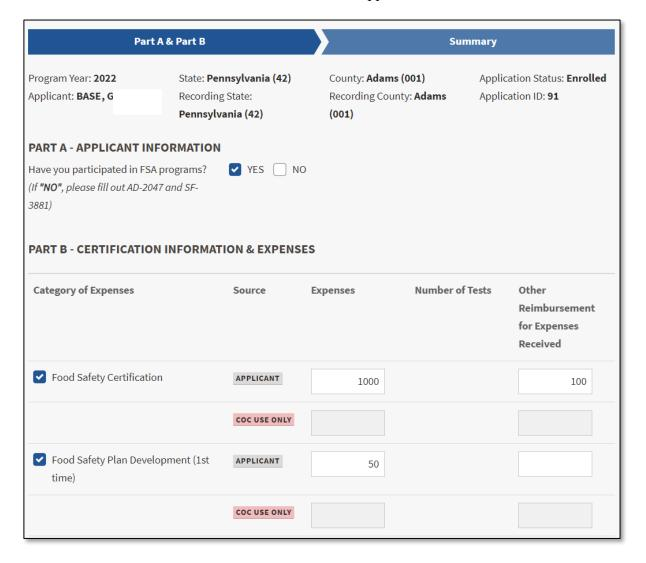
2.1 Overview

Users will be able to record FSCSC information for food safety certification and testing reimbursment for eligible categories.

Note: FSCSC application will always default to the Part A & Part B Screen.

2.2 Part A & Part B Screen

The Part A & Part B Screen is where users will enter application details will be entered.



Under PART A – APPLICANT INFORMATION

• Select Yes or No if you have ever participated in any FSA program.

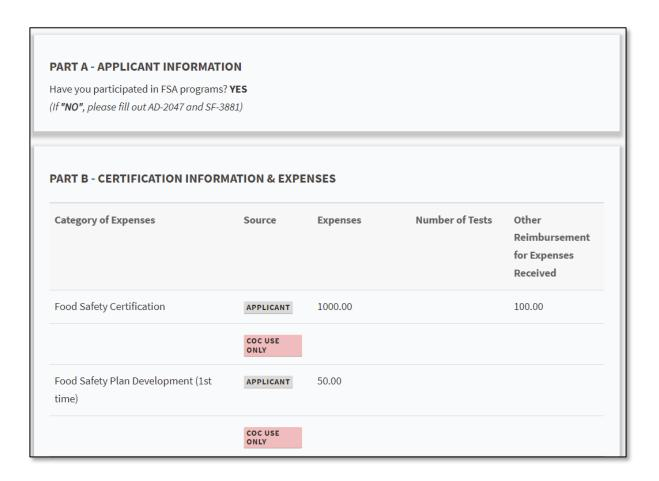
Under PART B – CERTIFICATION INFORMATION & EXPENSES

- Select the Category of Expenses
- Enter the amount of Expenses
- Select the Number of Tests if applicable
- Enter the Other Reimbursment for Expenses Received
- CLICK "Save and Continue" to move to the next screen.

Note: If the user wants to skip directly to another screen, CLICK "Save" before clicking the applicable tab or else information entered wll not be saved.

2.3 Summary Screen

The Summary Screen will summarize all food safety certification information recorded within the FSCSC Application and allow the applicant to electronically sign the application.



3 Small and Very Small Business Questions

3.1 Overview

At least one of the Small Business or Very Small Business questions must be answered yes to be eligible for the FSCSC program.

3.2 Small Business

Answer Yes or No to the question Are you a small business?

(Small business means a farm that had an average annual monetary value of specialty crops the farm sold during the 3-year period preceding the program year of more than \$250,000 but not more than \$500,000.)

3.3 Very Small Business

Answer Yes or No to the question Are you a very small business?

(Very small business means a farm that had an average annual monetary value of specialty crops the farm sold during the 3-year period preceding the program year of no more than \$250,000.)

Are you a small business?
(Small Business means a farm that had an average annual monetary value of specialty crops the farm sold during the 3-year period
preceding the program year of more than \$250,000 but not more than \$500,000.)
YES NO
Are you a very small business? (Very small business means a farm that had an average annual monetary value of specialty crops the farm sold during the 3-year period preceding the program year of no more than \$250,000.) YES NO

4 Enrolling FSCSC Application

4.1 Overview

The user will be able to record an electronic signature on their FSCSC Application.

By recording an electronic signature the user is confirming the FSCSC Application is ready for County Committee (COC) Action.

4.2 Recording Electronic Signature

To record the user's electronic signature, the user must navigate to the Summary Screen of the FSCSC Application.

To enroll the FSCSC application,

- CLICK the checkbox
- CLICK "Save and Continue".

APPLICANT CERTIFICATION
I hereby sign and acknowledge under penalty of perjury in accordance with 28 U.S.C. § 1746 and 18 U.S.C. § 1621 that the foregoing is
true and correct.
To put your electronic signature on the application for BASE , G check this box.

5 Editing a FSCSC Application

5.1 Overview

A FSCSC application can be edited up until a COC Determination has been recorded. When a COC Determination has been recorded, the application information will be view-only.

To modify an application with a COC Determination recorded the user must contact their local FSA office for assistance.

When food safety certification information has been modified or added to an application the electronic signature will automatically be removed from the application. The user must electronically sign the application every time an application is modified.

6 Printing a FSCSC Application

6.1 Overview

The user can print the FSCSC application from the Applicant's Selection Screen.

- SELECT the ratio button
- CLICK "View Form" button.

FSA-888 will be saved in a PDF format and can be printed.

Note: Printing options can be different for a variety of reasons.

7 Notifications

7.1 County Office Notifications

Email notifications will be sent to the recording county office when:

- an online application is created.
 an online application is modified.
 an online application has been electronically signed.